### Lockin Smart Lock G30

Easy installation, smart access





#### Remote control

Full control, anytime anywhere



#### Auto lock

Accurate auto-lock Temporarily Disabled Auto Lock



#### Easy installation

10-15 mins quick installation



#### Safe and secure

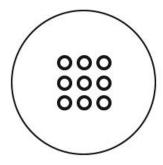
Locally saved passwords and fingerprints

### **Access Authorization**

Freely manage access authorization with the member and password function. It's organized and trackable, members are listed, and you can choose from three password types: one—time, time—limited, and permanent.




Add or delete home members



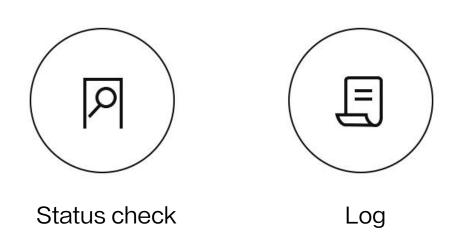
Password management





### Remote Control\*


Check your lock and door status anytime anywhere, get to know which and when family members come and go through the log, and, importantly, you can also lock and unlock the door remotely.



<sup>\*</sup>Remote control features require a Wi-Fi bridge.

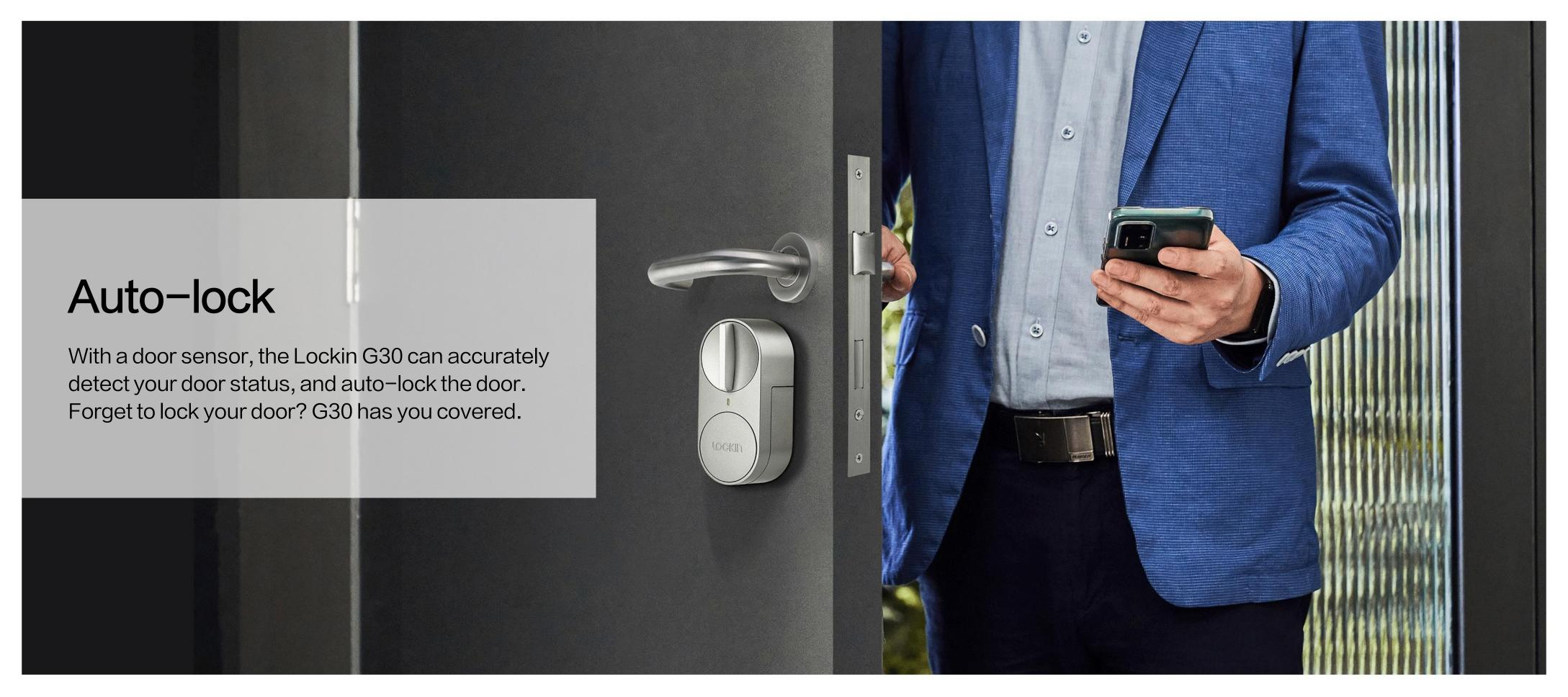
# 3 ways to unlock the door

You can unlock your door with your fingerprints, the Lockin Home App, and passwords. Convenient and secure access to those who need it, from family members to authorized maintainers and cleaners.



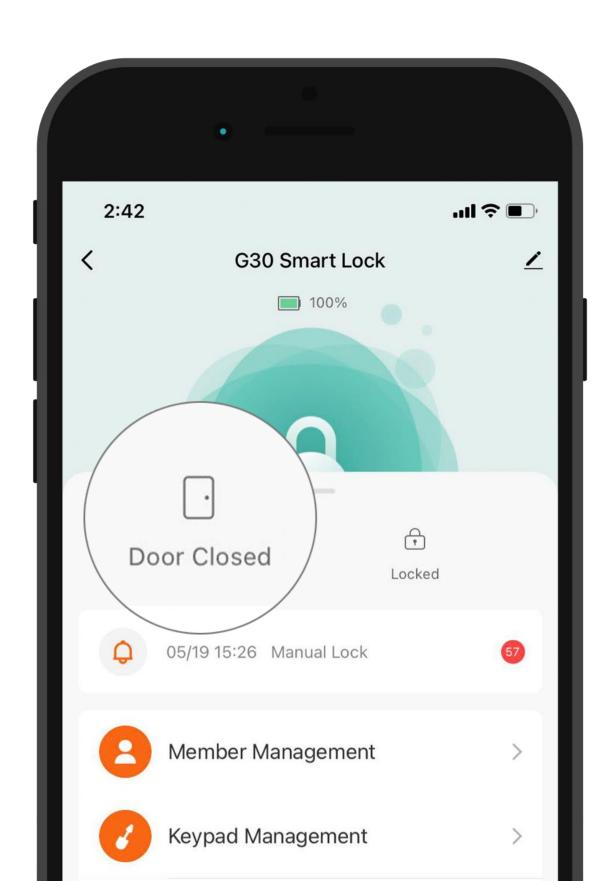







### Auto-lock

With a door sensor, the Lockin G30 can accurately detect your door status, and auto-lock the door. Forget to lock your door? G30 has you covered.





# Temporarily Disable Auto Lock

Press the G30 button three times to temporarily disable the auto-lock. Perfect for when just quickly taking out the trash.



Lockin G30 Keypad

Lockin G30 Keypad Pro

## Fingerprint Unlock

Lockin G30 keypads are weatherproof and wireless, they work seamlessly with G30. Keypad Pro features fingerprint recognition.



One-touch unlock



Secure password entry



LED backlight



Guest passwords



Cordless




Weatherproof IPX5 rated

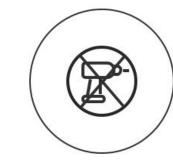


## **Easy Installation**

You need only 10–15 mins to install the Lockin G30 on the back of your door, throwing or changing the original lock is not necessary. There is no damage to the door or original lock after Lockin G30 is installed.







DIY installation



